# **Today in Energy**

To introduce primary students to the economics of energy use in their daily lives.



























#### **Grade Level:**

- Primary
- Elementary

#### **Subject Areas:**

- Science
- Social Studies
- Math
- Language Arts



**EFFICIENCY** 

**CONSERVATION** 







## **Teacher Advisory Board**

**Shelly Baumann** 

Rockford, MI

**Constance Beatty** 

Kankakee, IL

Sara Brownell

Canyon Country, CA

**Loree Burroughs** 

Merced, CA

**Amy Constant** 

Raleigh, NC

Joanne Coons

Clifton Park, NY

Nina Corley

Galveston, TX

**Regina Donour** 

Whitesburg, KY

**Linda Fonner** 

New Martinsville, WV

Samantha Forbes

Vienna, VA

**Emily Hawbaker** 

Aston, PA

**Viola Henry** 

Thaxton, VA

**Robert Hodash** 

Bakersfield, CA

DaNel Hogan

Kuna, ID

**Greg Holman** 

Paradise, CA

**Linda Hutton** 

Kitty Hawk, NC

**Michelle Lamb** 

Buffalo Grove, IL

Barbara Lazar

Albuquerque, NM

**Robert Lazar** 

Albuquerque, NM

**Leslie Lively** 

Reader, WV

**Mollie Mukhamedov** 

Port St. Lucie, FL

**Don Pruett** 

Sumner, WA

Josh Rubin

Palo Alto, CA

Joanne Spaziano

Cranston, RI

Gina Spencer

Virginia Beach, VA

**Tom Spencer** 

Chesapeake, VA

Joanne Trombley

West Chester, PA

Jim Wilkie

Long Beach, CA

Carolyn Wuest

Pensacola, FL

**Wayne Yonkelowitz** 

Fayetteville, WV

## **NEED Mission Statement**

The mission of The NEED Project is to promote an energy conscious and educated society by creating effective networks of students, educators, business, government and community leaders to design and deliver objective, multisided energy education programs.

## **Teacher Advisory Board Statement**

In support of NEED, the national Teacher Advisory Board (TAB) is dedicated to developing and promoting standards-based energy curriculum and training.

## **Permission to Copy**

NEED materials may be reproduced for non-commercial educational purposes.

## **Energy Data Used in NEED Materials**

NEED believes in providing the most recently reported energy data available to our teachers and students. Most statistics and data are derived from the U.S. Energy Information Administration's Annual Energy Review that is published in June of each year. Working in partnership with EIA, NEED includes easy to understand data in our curriculum materials. To do further research, visit the EIA web site at <a href="https://www.eia.gov">www.eia.gov</a>. EIA's Energy Kids site has great lessons and activities for students at <a href="https://www.eia.gov/kids">www.eia.gov/kids</a>.



1.800.875.5029 www.NEED.org © 2011





# **Today in Energy**

## **Table of Contents**

<ul> <li>Correlations to National Science Education Standards</li> </ul>	4
■ Teacher Guide	5
■ Today in Energy	7
■ Energy Bucks	12
■ Evaluation Form	15





## **Correlations to National Science Education Standards: Grades K-4**

This book has been correlated to National Science Education Content Standards. For correlations to individual state standards, visit www.NEED.org.

## **Content Standard F** | *SCIENCE IN PERSONAL AND SOCIAL PERSPECTIVES*

#### Types of Resources

- Resources are things that we get from the living and nonliving environment to meet the needs and wants of a population.
- Some resources are basic materials, such as air, water, and soil; some are produced from basic resources, such as food, fuel, and building materials; and some resources are nonmaterial, such as quiet places, beauty, security, and safety.
- The supply of many resources is limited. If used, resources can be extended through recycling and decreased use.

#### Science and Technology in Local Challenges

- People continue inventing new ways of doing things, solving problems, and getting work done. New ideas and inventions often affect other people; sometimes the effects are good and sometimes they are bad. It is helpful to try to determine in advance how ideas and inventions will affect other people.
- Science and technology have greatly improved food quality and quantity, transportation, health, sanitation, and communication. These benefits of science and technology are not available to all of the people in the world.

### **Content Standard E** | *SCIENCE AND TECHNOLOGY*

#### Understandings about Science and Technology

- Perfectly designed solutions do not exist. All technological solutions have trade-offs, such as safety, cost, efficiency, and appearance. Engineers often build in back-up systems to provide safety. Risk is part of living in a highly technological world. Reducing risk often results in new technology.
- Technological designs have constraints. Some constraints are unavoidable, for example, properties of materials, or effects of weather and friction; other constraints limit choices in the design, for example, environmental protection, human safety, and aesthetics.



## **Teacher Guide**

### **Background**

Today in Energy is designed to help primary and elementary students become aware of the ways they use energy every day. It introduces students to the concepts of choice, trade-offs, and cost. Students are given a limited amount of money (in energy bucks) for a day of activities. They are given 13 two-sided cards that have activity choices on either side. There are also two blank cards, so that students can add additional choices, if you so choose. Students use math and critical thinking skills to plan their day so that they can pay for their choices and still have fun.

#### Concepts

- Everyone uses energy every day.
- Energy costs money. Some uses cost more than others.
- ■People make choices about energy use.
- For most people, the amount of money they can spend on energy is limited or limits their choices.

#### Skill Reinforcement

- ■Motor skills
- Math—adding and subtracting single digits
- Money
- Critical thinking

#### **Grade Level**

■Primary/Elementary

#### Time

■30-45 minutes

### **Materials by Grade Level**

#### Grades K-1

- ■Ten Energy Bucks for each student.
- One set of Today in Energy activity cards.

#### Grades 2-4

- ■Ten Energy Bucks for each student.
- One set of *Today in Energy* activity cards for each student.

## **Preparation by Grade Level**

#### **Grades K-1**

- •Copy one Energy Bucks sheet for each student on colored paper. Have the students cut the sheet into individual energy bucks and place in a stack.
- •Copy and put together one set of *Today in Energy* activity cards for your use.

#### Grades 2-4

- •Print one Energy Bucks sheet for each student on colored paper. Have the students cut the sheet into individual energy bucks and place in a stack.
- •Copy one set of *Today in Energy* activity cards for each student. Have the students cut, fold, and paste the activity cards, then put them in order from number 1 to 13.

### **Procedure by Grade Level**

#### **Grades K-1**

- Explain to the students that they must pay for all the energy they use today. Tell them that they will have choices, and that different choices cost different amounts of money. With each card, they will make a choice. They must put the corresponding amount of money to pay for each choice into a separate stack on their desks.
- •Go through the cards one at a time, reading the choices and the number of energy bucks each choice costs.
- •Some students will run out of money before you finish going through the cards. Explain that that is okay, they will have another chance at the end of the round. At the end of the first round, see how many students have made it through the day with money left over. Most students will not have any money remaining.
- •Go through the cards again. Most students will make it through the day on this round. Discuss the concepts listed on the previous page with the students.

#### Grades 2-4

- Have the students put their energy bucks aside. Instruct them to go through the activity cards and plan a perfect day. After they have made their choices, have the students go through the cards they have chosen, paying for each activity. Most, if not all, of the students will run out of energy bucks before they are through the cards.
- Have the students go through their cards again, changing their choices until they can make it through the day with the energy bucks they have. Discuss the activity and the concepts listed on the previous page with the students.
- •Explain to them that most adults, including their parents, make choices like these every day. Suggest that they share the activity cards at home with their siblings and parents.

# Today in Energy 1-A

Winter: Warm House (t-shirt)

or Summer: Cool House (air conditioner)

\$3

## Today in Energy 1-B

Winter: Cool House (sweatshirt) or Summer: Cool House

\$2

(fans)

# Today in Energy 2-A

Wake Up Early Walk to School

\$0

# Today in Energy 2-B

Sleep Late Ride to School

\$1

# Today in Energy 3-A

Make and Eat Breakfast

\$1

# Today in Energy 3-B

Make and Eat Breakfast

\$1

Today in Energy 4-A	Today in Energy 4-B				
Make and Eat Lunch	Make and Eat Lunch				
<b>\$1</b>	\$ <b>1</b>				

Today in Energy 5-A	Today in Energy 5-B				
Recycle Club After School	Play with Friends After School				
\$1	<b>\$0</b>				

Today in Energy 6-A	Today in Energy 6-B
Walk Home From School	Get a Ride Home From School
\$0	\$ <b>1</b>

Today in Energy 7-A	Today in Energy 7-B				
Make and Eat An After School Snack	No I After School Snack I				
\$1	1 1 <b>\$0</b>				

Today in Energy	Today in Energy
8-A	8-B
Study in Daylight	Play Video Games
Play Later	Study Later with Lights
\$0	   <b>\$1</b>

Today in Energy 9-A	Today in Energy 9-B
Watch a Movie	Read a Book
\$1	\$ <b>0</b>

Today in Energy	Today in Energy				
10-A	10-B				
Make and Eat	Make and Eat				
Dinner	Dinner				
\$2	\$2				

Today in Energy 11-A	Today in Energy 11-B			
Watch TV	I Watch the Stars			
\$1	; ! <b>\$0</b>			

Today in Energy 12-A	Today in Energy 12-B			
Hot Bath	Quick Shower			
\$2	\$ <b>1</b>			

# Today in Energy 13-A

Winter: Go to Bed with Electric Blanket

or

Summer: Air Conditioning

\$3

# Today in Energy 13-B

Winter: Go to Bed with Blankets

or

Summer: Ceiling Fan

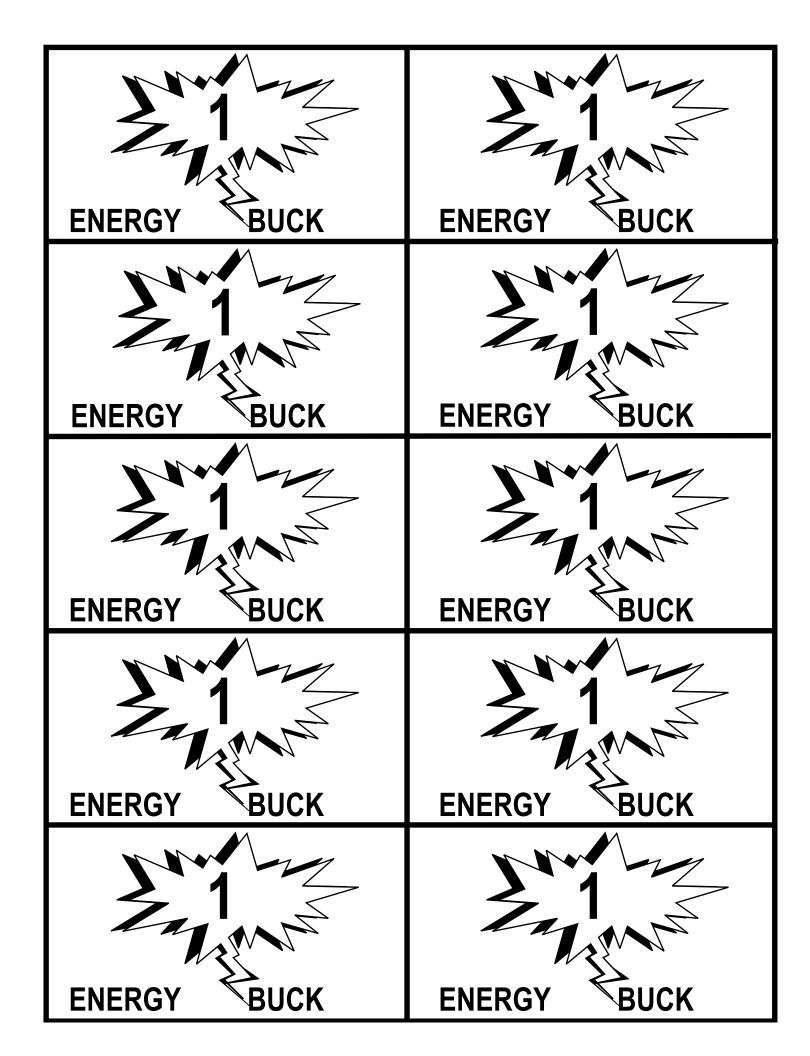
\$3


# Today in Energy -A


# Today in Energy -B

# Today in Energy -A

# Today in Energy -B









## **Today in Energy Evaluation Form**

St	ate: Grade Level:		Numbei	of	Studen	ts: _		
1.	Did you conduct the entire activity?				Yes			No
2.	Were the instructions clear and easy to follow?				Yes			No
3.	Did the activity meet your academic objectives?				Yes			No
4.	Was the activity age appropriate?				Yes			No
5.	Was the allotted times sufficient to conduct the	acti	vity?		Yes			No
6.	Was the activity easy to use?				Yes			No
7.	Was the preparation required acceptable for the	act	ivity?		Yes			No
8.	Were the students interested and motivated?				Yes			No
9.	Was the energy knowledge content age appropr	riate	e?		Yes			No
10	. Would you teach this activity again?				Yes			No
	Please explain any 'no' statement below.							
Но	w would you rate the unit overall?		excellent		good		fair	poor
Но	w would your students rate the activity overall?		excellent		good		fair	poor
Wi	nat would make the activity more useful to you?							
Ot	her Comments:							

Please fax or mail to The NEED Project

P.O. Box 10101 Manassas, VA 20108 FAX: 1-800-847-1820

## **NEED National Sponsors and Partners**

American Association of Blacks in Energy

American Chemistry Council

American Electric Power

American Electric Power Foundation

American Solar Energy Society
American Wind Energy Association
Appalachian Regional Commission

Areva

Arkansas Energy Office

Armstrong Energy Corporation
Association of Desk & Derrick Clubs
Robert L. Bayless, Producer, LLC

ΒP

BP Alaska C&E Operators

Cape and Islands Self Reliance
Cape Cod Cooperative Extension
Cape Light Compact–Massachusetts

L.J. and Wilma Carr

Central Virginia Community College

Chevron

Chevron Energy Solutions

ComEd

ConEd Solutions ConocoPhillips

Council on Foreign Relations

CPS Energy
Dart Foundation

David Petroleum Corporation

Desk and Derrick of Roswell, NM

Dominion

Dominion Foundation
DTE Energy Foundation

**Duke Energy** 

East Kentucky Power El Paso Foundation E.M.G. Oil Properties

Encana

Encana Cares Foundation Energy Education for Michigan Energy Training Solutions Energy Solutions Foundation

Entergy

Equitable Resources
First Roswell Company

Foundation for Environmental Education

**FPL** 

The Franklin Institute
GenOn Energy–California

Georgia Environmental Facilities Authority Government of Thailand–Energy Ministry

Guam Energy Office

**Gulf Power** 

Halliburton Foundation

Hawaii Energy

Gerald Harrington, Geologist

Houston Museum of Natural Science

Hydro Research Foundation Idaho Department of Education Idaho National Laboratory

Illinois Clean Energy Community Foundation Independent Petroleum Association of

America

Independent Petroleum Association of

New Mexico

Indiana Michigan Power

Interstate Renewable Energy Council

iStem-Idaho STEM Education Kansas City Power and Light

**KBR** 

Kentucky Clean Fuels Coalition
Kentucky Department of Education
Kentucky Department of Energy
Development and Independence
Kentucky Oil and Gas Association

Kentucky Propane Education and Research

Council

Kentucky River Properties LLC Kentucky Utilities Company

Lenfest Foundation Littler Mendelson

Llano Land and Exploration
Los Alamos National Laboratory
Louisville Gas and Electric Company
Maine Energy Education Project
Maine Public Service Company
Marianas Islands Energy Office

Massachusetts Division of Energy Resources

Lee Matherne Family Foundation

Michigan Oil and Gas Producers Education

Foundation

Midwest Energy Cooperative

Mississippi Development Authority–Energy

Division

Montana Energy Education Council

The Mosaic Company NADA Scientific

NASA

National Association of State Energy Officials

National Fuel National Grid

National Hydropower Association National Ocean Industries Association

National Renewable Energy Laboratory

Nebraska Public Power District New Mexico Oil Corporation

New Mexico Landman's Association New Orleans Solar Schools Initiative

New York Power Authority

NSTAR

Offshore Energy Center

Offshore Technology Conference

Ohio Energy Project

Pacific Gas and Electric Company

**PECO** 

Petroleum Equipment Suppliers Association

**PNM** 

Puerto Rico Energy Affairs Administration

**Puget Sound Energy** 

Rhode Island Office of Energy Resources

RiverWorks Discovery

Roswell Climate Change Committee

Roswell Geological Society

Sacramento Municipal Utility District

Schneider Electric

Science Museum of Virginia

C.T. Seaver Trust

Shell

Snohomish County Public Utility District-WA

Society of Petroleum Engineers

SolarWorld USA
David Sorenson
Southern Company
Southern LNG
Southwest Gas

Space Sciences Laboratory-University of

California Berkeley

Tennessee Department of Economic and Community Development–Energy Division

Tennessee Valley Authority

Toyota
TXU Energy

United States Energy Association University of Nevada–Las Vegas, NV

U.S. Department of Energy

U.S. Department of Energy–Hydrogen Program

U.S. Department of Energy–Office of Energy Efficiency and Renewable Energy

U.S. Department of Energy–Office of Fossil

U.S. Department of Energy-Wind for Schools

U.S. Department of Energy–Wind Powering America

U.S. Department of the Interior— Bureau of Land Management

U.S. Department of the Interior–Bureau of Ocean Energy Management, Regulation and Enforcement

U.S. Energy Information Administration U.S. Environmental Protection Agency

Van Ness Feldman

Virgin Islands Energy Office
Virginia Department of Education

Virginia Department of Mines, Minerals and

Energy

Walmart Foundation

Washington and Lee University
Western Kentucky Science Alliance

W. Plack Carr Company
Yates Petroleum Corporation

©2011 The NEED Project P.O. Box 10101, Manassas, VA 20108 1.800.875.5029 www.NEED.org